Digital Banking Borrowers' Guide [ASSOCIATION NAME]

February 2024

# **DIGITAL BANKING USER GUIDE**

Welcome to River Valley AgCredit Digital Banking! Whether you're using a mobile phone, tablet or laptop, we strive to make your online banking experience easy and convenient. This guide offers instructions for:

- Registering page 1.
- Logging in page 4.
- Resetting your password page 5.
- Unlocking your account page 7.

## **Getting started**

### **Digital Banking system requirements**

River Valley AgCredit Digital Banking supports Microsoft Edge, Google Chrome and Safari. Our recommendation is that borrowers maintain the latest version of their preferred browser to ensure that the latest security patches are in place.

If you don't see the loans you're looking for after registering, please use the feature at the bottom of the Account Summary page: "Don't see your loan? Click here to add it." Follow the prompts on the screen to add your additional loans.

### How do I register?

- Type <a href="https://www.rivervalleyagcredit.com">https://www.rivervalleyagcredit.com</a> into your browser and click **Digital Banking**, which is located at the top right-hand corner of the site.
- Click **Register** on the **Log in** page.

	Log in
Email	
Er	ter your email
Passw	ord
Er	ter your password 💿
	Log In
Reset	password
Unlock	account
Help	
	Don't have an account? Register

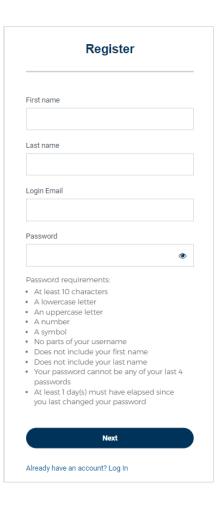
Registration
Verify loan Information
up for a Digital Banking account, enter the loan or account number found in your billing statement
012 - ### - Account number
or
Loan number
i SSN/TIN

You must have the following information to register:

- Social Security number or taxpayer ID number.
- Account number or loan number.

**TIP:** Your account number can be found at the top of your billing statement.

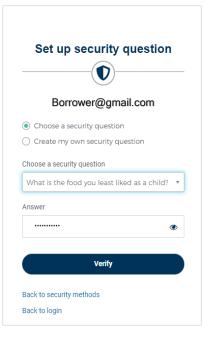
- Enter your account number or loan number and the last four digits of your Social Security number or taxpayer ID number.
- Click Next.



	emily.batchelor410+1234@gmail.co	om
	,	
These s	security methods help protect your a ensuring only you have access.	account b
Set up	required	
	Email	Onterio
9	Verify with code sent to your email.	Set up
	Phone	_
U	Verify with your phone	Set up
	Security Question	
U	Choose a security question and	Set up
	answer that will be used for signing in	

• Enter your first name, last name and email address to create your password.

- Set your security methods. You must set up all required security methods:
  - o Email.
  - Cell phone number.
  - Security question.



#### Borrower@gmail.com

emily.batchelor410+test52523@gmail.com

Required security methods have been setup; additional methods can be found in settings after clicking Complete Registration.

#### Complete Registration

**NOTE:** When setting up your security question, you can either choose from a predefined list or create your own question.

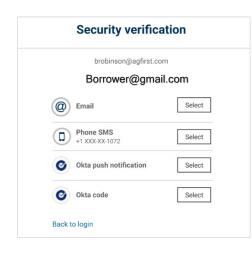
- After successfully verifying the last security method, Click complete registration. The **Digital Banking Terms and Conditions** will appear.
- Click Accept.
- You should now see your Accounts Summary.

### How do I log in?

- Visit the River Valley AgCredit website and click **Digital Banking**, which is located at the top right-hand corner of the site.
- Enter your email address and password.
- Click Log In.

	Log in	
Email		
Ente	r your email	
Passwor	d	
Ente	r your password	٢
	Log In	
Reset pa	ssword	
Unlock a	ccount	
Help		
	Don't have an account? Register	

• Select one of the security verification methods.



After successfully verifying, you should see your **Account Summary.** 

### How do I reset my password?

- Visit the River Valley AgCredit website and click **Digital Banking**, which is located at the top right-hand corner of the site.
- On the Log In page, select Reset password.

Log in	
Ema	sil
	Enter your email
Pas	sword
	Enter your password
	Log In
Res	et password
Unlo	ock account
Help	)
	Don't have an account? Register

- Enter your email address.
- Click Next.

Re	eset password	
Enter your login	email	
	Next	
Back to login		

• Select one of the security verification methods.

	Reset passwor	d
	Borrower@gmail.co	m
S	elect a security method to verify	/ it's you:
	Email	Select
6	Okta push notification Okta Verify	Select
	Phone	Select
Back to	login	

• Answer the **Security question** after verification.

	Reset password
-	<b>_</b>
	Borrower@gmail.com
• • • • • • •	assword requirements: At least 10 characters A lowercase letter An uppercase letter A number A symbol No parts of your username Does not include your first name Does not include your last name Your password cannot be any of your last 4 passwords At least 1 day(s) must have elapsed since you last changed your password
N	ew password
	۲
R	e-enter password
	۲
	] Sign me out of all other devices
	Reset Password
P	ack to login

- The **Reset password** screen will appear after the security question has been successfully answered.
- Create your new password.
- Click Reset password.
- You'll soon receive a confirmation email letting you know that you've successfully reset your password.

### How do I unlock my account?

- **NOTE:** Your account will be locked after 10 unsuccessful login attempts. Follow these steps to unlock your account if you're not redirected after the 10<sup>th</sup> attempt.
- Visit the River Valley AgCredit website and click **Digital Banking**, which is located at the top right-hand corner of the site.
- Click Unlock account on the Log in page.

	Log in
Email	
En	ter your email
Passw	ord
En	ter your password
	Log In
Reset	password
Unlock	account
Help	
	Don't have an account? Register

Email		
	Email	Select
0	<b>Okta push notification</b> Okta Verify	Select
	Phone	Select

- Enter your email address.
- Select a security verification method.

**NOTE:** Once security validation is complete, enter your password. You'll soon receive a confirmation email letting you know that you've successfully unlocked your account.